



Fortelia for

Industrial Sloping Roof





Designing a roof is a crucial moment in the development of a new building.

FORTELIA offers products and solutions developed to obtain the maximum performance with regard to the world of prefabrication and off-site construction. The geometry of the cross-section provides FORTELIA products with high performance in terms of stiffness and resistance to loads.

Thanks to these factors, it is possible to create roofs made of prefabricated monolithic elements, thereby reducing the load-bearing structure texture and ensuring high design flexibility. This results in easier construction and installation.

This also results in lower costs during the construction phase.








Polyurethane roofing application

Fortelia Roof Performance



TECHNICAL FEATURES

EXTERNAL FACING				
Material	Prepainted steel metal sheet			
Minimum Thickness	0,5 mm			
Maximum Thickness	1,0 mm			

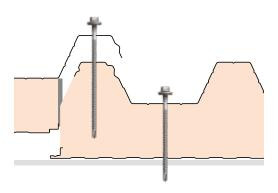
INTERNAL FACING	
Material	Prepainted steel metal sheet
Minimum Thickness	0,5 mm
Maximum Thickness	0,6 mm

POLYURETAHNE FOAM INSULATION					
Type PUR / PIR Foam					
Density	40 Kg/m ³				

COUPLING DETAIL



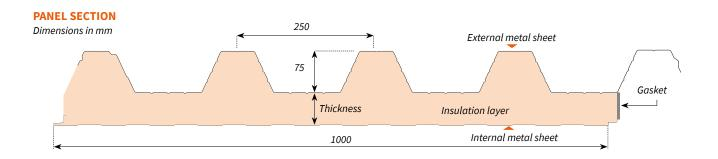
FASTENING



Self-drilling screw; with Ø19mm metal washer. Number and position of fastenings must be evaluated by Designer.

FORTELIA ROOF PERFORMANCE - TECHCNI	CAL	DATA
-------------------------------------	-----	------

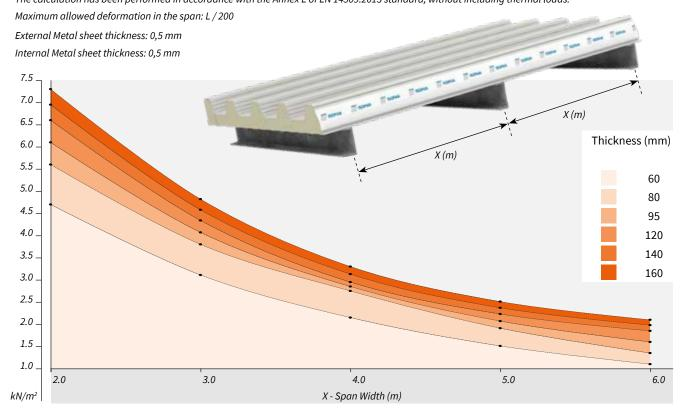
Panel Nominal Thickness mm		60	80	95	120	140	160
U-Value W/m²K			0,22	0,19	0,15	0,13	0,12
0,6 + 0,6 mm	Kg/m²	14,9	15,7	16,3	17,3	18,1	18,9
0,8 + 0,6 mm	Kg/m²	17,2	18,1	18,6	19,6	20,4	21,2
nce		- REI 30					
		Broof t2 (PU) - Broof t1 t2 t3 (PIR)					
n		B-s2; d0					
	0,6 + 0,6 mm 0,8 + 0,6 mm	W/m²K 0,6 + 0,6 mm Kg/m² 0,8 + 0,6 mm Kg/m² nce	W/m²K 0,28 0,6 + 0,6 mm Kg/m² 14,9 0,8 + 0,6 mm Kg/m² 17,2 nce -	W/m²K 0,28 0,22 0,6 + 0,6 mm Kg/m² 14,9 15,7 0,8 + 0,6 mm Kg/m² 17,2 18,1 nce -	W/m²K 0,28 0,22 0,19 0,6 + 0,6 mm Kg/m² 14,9 15,7 16,3 0,8 + 0,6 mm Kg/m² 17,2 18,1 18,6 nce - Broof t2 (PU) - Brown	W/m²K 0,28 0,22 0,19 0,15 0,6 + 0,6 mm Kg/m² 14,9 15,7 16,3 17,3 0,8 + 0,6 mm Kg/m² 17,2 18,1 18,6 19,6 nce - REI 30 Broof t2 (PU) - Broof t1 t2 t3 (PU)	W/m²K 0,28 0,22 0,19 0,15 0,13 0,6 + 0,6 mm Kg/m² 14,9 15,7 16,3 17,3 18,1 0,8 + 0,6 mm Kg/m² 17,2 18,1 18,6 19,6 20,4 nce - REI 30 Broof t2 (PU) - Broof t1 t2 t3 (PIR)



LOAD SPAN PERFORMANCE

Above load values are characteristics, therefore they must be compared with specific project loads before applying safety factors*. Self-weight of the panels is already considered. Linear interpolation may be used to establish in-between span values

The calculation has been performed in accordance with the Annex E of EN 14509:2013 standard, without including thermal loads.

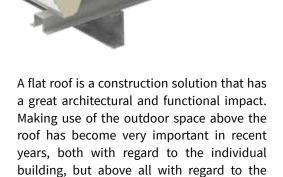


^{*}The graphs and values above are to be considered indicative of the mechanical behaviour of the product, please take into account that different support width have been considered (max= 240 mm), so for specific details and further analysis please do not hesitate to contact Isopan.



Fortelia for

Flat Roof Application



FORTELIA offers innovative solutions for the world of flat roofs, making the most of the performance characteristics of the geometric cross-section.

The high resistance to loads and the quick installation are cornerstones for creating high-performance roofs.



Thanks to Fortelia, the load-bearing properties of the roof increase up to 50% more than a roof made with traditional prefabricated sandwich panels.



urban context into which it fits.

As a result of improved static performance of the products and the resistance to water infiltrations, the GreenROOF systems can be an important solution to achieve greater value and increased performance.



In addition, the possibility of making full use of the flat roof surfaces enables installation of renewal energy systems.



Choose your

Fortelia Flat Roof

FORTELIA FLAT ROOF PVC FORTELIA FLAT ROOF TPO



With FORTELIA FLAT ROOF you can enjoy the patented system of pre-coupling between the sheet and synthetic PVC OR TPO membrane:


- Quick installation;
- Adhesion of the membrane to the metal sheet;
- Mechanical and foot traffic resistance of the surface membrane;
- Resistance to water infiltrations;
- No risk of interstitial humidity between sheet and membrane


FORTELIA FLAT ROOF DEK

Thanks to the flat and smooth external metal layer, FORTELIA FLAT ROOF DEK allow the onsite installation of Synthetich Membrane.



Suitable for on-site synthetic membrane installation



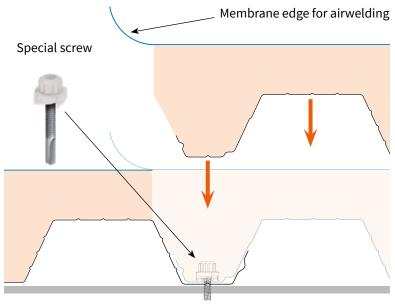


Flat Roof with


Single metal sheet

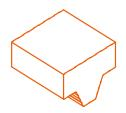
FORTELIA SYNTH

Panel designed for the construction of flat or low-slope roofs, featuring excellent waterproofing properties and, at the same time, high thermal insulation values. It is a panel with corrugated metal sheet on the internal side and a synthetic membrane (in PVC or TPO) on the outside. Insulation with polyurethane foam.




Panel Nomi	inal Thickness	mm	60	80	95	120	140	160
U-Value		W/m²K	0,28	0,22	0,19	0,15	0,13	0,12
Weight	0,8 mm	Kg/m²	14,4	15,1	15,6	16,6	17,4	18,2





Polyurethane flat roof application

Fortelia Flat Roof Pvc/Tpo



TECHNICAL FEATURES

EXTERNAL FACING					
Material	Prepainted steel metal sheet with Synthetic Layer				
Synthetic Coating	PVC or TPO				
Metal Thickness	0,8 mm				


INTERNAL FACING

Material	Prepainted steel metal sheet
Minimum Thickness	0,5 mm
Maximum Thickness	1,0 mm

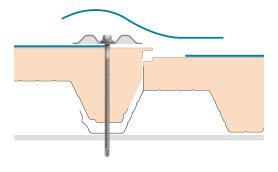
POLYURETAHNE FOAM INSULATION

Туре	PUR / PIR Foam			
Density	40 Kg/m ²			

COUPLING DETAIL



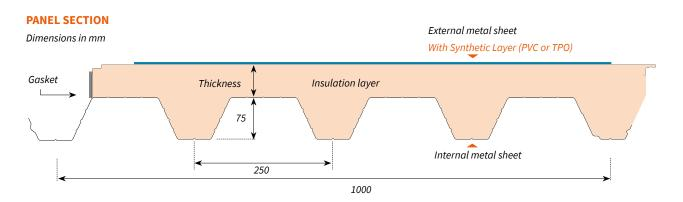
FASTENING



Self-drilling screw; with Metal Plate 82x40mm Type-F and Pontage strip. Number and position of fastenings must be evaluated by Designer.

FORTELIA FLAT ROOF - TECHCNICAL DATA

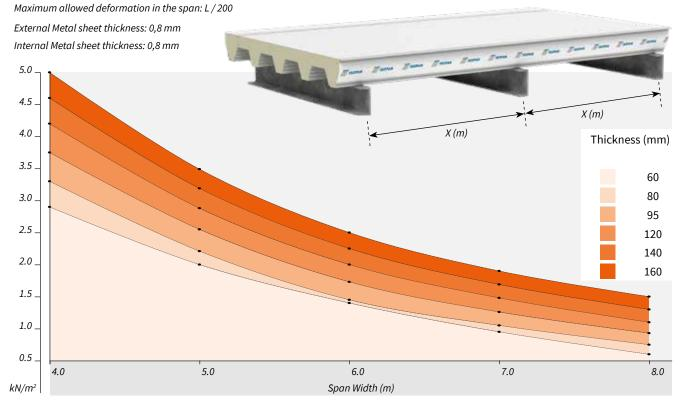
Panel Nominal Thickness mm			60	80	95	120	140	160	
U-Value W/m²K			0,28	0,22	0,19	0,15	0,13	0,12	
Weight	0,8 + 0,8 mm	Kg/m²	19,7	20,5	21,1	22,1	22,9	23,7	
Fire resistance -			-	REI 15					
Broof			Broof (t2) - (with PVC coating)						
Fire reaction	n		B-s1; d0 - (with PVC coating)						



LOAD SPAN PERFORMANCE

Above load values are characteristics, therefore they must be compared with specific project loads before applying safety factors*. Self-weight of the panels is already considered. Linear interpolation may be used to establish in-between span values

The calculation has been performed in accordance with the Annex E of EN 14509:2013 standard, without including thermal loads.




^{*}The graphs and values above are to be considered indicative of the mechanical behaviour of the product, please take into account that different support width have been considered (max= 240 mm), so for specific details and further analysis please do not hesitate to contact Isopan.



Polyurethane flat roof application

Fortelia Flat Roof Dek



TECHNICAL FEATURES

EXTERNAL FACING

MaterialPrepainted steel
metal sheetMinimum Thickness0,5 mmMaximum Thickness0,8 mm


INTERNAL FACING

MaterialPrepainted steel metal sheetMinimum Thickness0,5 mmMaximum Thickness1,0 mm

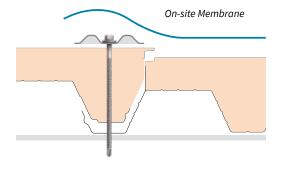
POLYURETAHNE FOAM INSULATION

Туре	PUR / PIR Foam
Density	40 Kg/m ³

COUPLING DETAIL



FASTENING

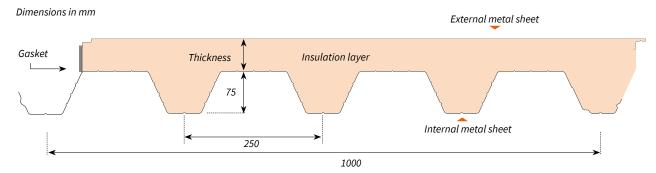


Self-drilling screw; with Metal Plate 82x40mm Type-F and Pontage strip. Number and position of fastenings must be evaluated by Designer.

FORTELIA FLAT ROOF - TECHCNICAL DATA

Panel Nominal Thickness mm		60	80	95	120	140	160	
U-Value W/m²K		0,28	0,22	0,19	0,15	0,13	0,12	
Weight	0,6 + 0,6 mm	Kg/m²	14,9	15,7	16,3	17,3	18,1	18,9
	0,8 + 0,6 mm	Kg/m²	17,2	18,1	18,6	19,6	20,4	21,2
Broof		Broof (t2)						
Fire reaction	n		B-s1; d0 - (with PVC coating)					

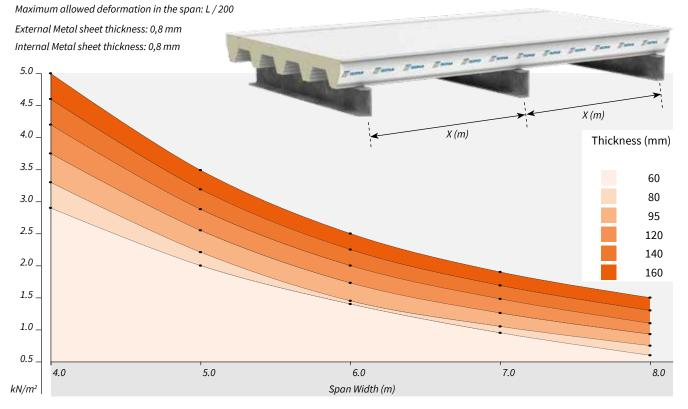
PANEL SECTION



LOAD SPAN PERFORMANCE

Above load values are characteristics, therefore they must be compared with specific project loads before applying safety factors*. Self-weight of the panels is already considered. Linear interpolation may be used to establish in-between span values

The calculation has been performed in accordance with the Annex E of EN 14509:2013 standard, without including thermal loads.



^{*}The graphs and values above are to be considered indicative of the mechanical behaviour of the product, please take into account that different support width have been considered (max= 240 mm), so for specific details and further analysis please do not hesitate to contact Isopan.





The architectural expression is expressed greatest in the façades of buildings, and the geometric modularity, material composition and performance are the main identifying features.

The solutions of the FORTELIA range are characterised by the research into flexibility of use and freedom of design.

The conformation of FORTELIA products enables configuration of a product that can meet any performance and aesthetic requirements.



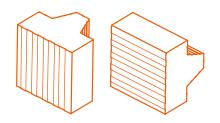
Discover the best metal claddings with durability guarantees of up to 40 years The attention to production standards, controlling the supply chain and the extension of the protective services towards the End customer are, for Isopan, synonymous with professionalism and reliability towards buyers.

For this very reason Isopan is constantly committed to procuring and using high quality metal laminates coming and from worldwide recognised Producers.

Thanks to our know-how and the use of cutting edge materials, Isopan is able to offer its important Customers Guarantees on the strength of the metal facings.

In fact, maintaining the functional characteristics over time represents one of the most crucial aspects in choosing a metal laminate.





Polyurethane wall application

Fortelia Wall

TECHNICAL FEATURES

EXTERNAL FACING

Material	Prepainted steel metal sheet
Minimum Thickness	0,6 mm
Maximum Thickness	0,8 mm

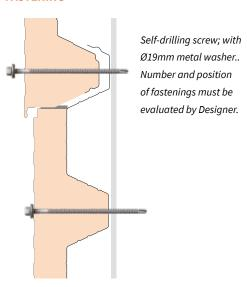
Prepainted steel metal sheet

0,6 mm 0,8 mm

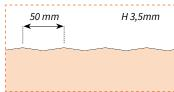
POLYURETAHNE FOAM INSULATION

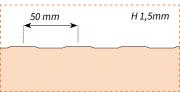
Туре	PUR / PIR Foam
Density	40 Kg/m ³

FASTENING









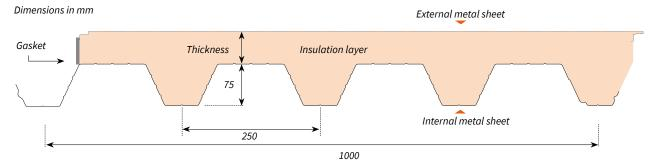




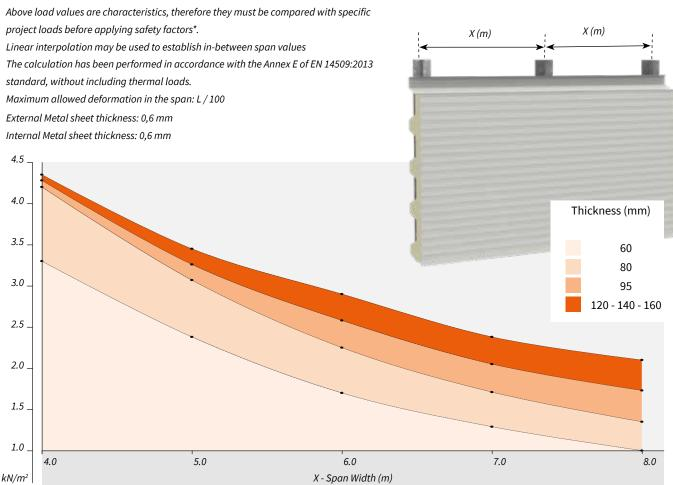
FORTELIA WALL - TECHCNICAL DATA

Panel Nominal Thickness mm		60	80	95	120	140	160	
U-Value		W/m²K	0,28	0,22	0,19	0,15	0,13	0,12
Weight	0,6 + 0,6 mm	Kg/m²	14,9	15,7	16,3	17,3	18,1	18,9
	0,8 + 0,6 mm	Kg/m²	17,2	18,1	18,6	19,6	20,4	21,2
Fire reaction	n				B-s2	2; d0		

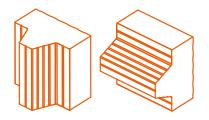
PANEL SECTION



LOAD SPAN PERFORMANCE



^{*}The graphs and values above are to be considered indicative of the mechanical behaviour of the product, please take into account that different support width have been considered (max= 240 mm), so for specific details and further analysis please do not hesitate to contact Isopan.



Polyurethane wall application

Fortelia Corrugated Wall

TECHNICAL FEATURES

EXTERNAL FACING

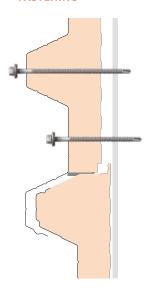
Material	Prepainted steel metal sheet
Minimum Thickness	0,6 mm
Maximum Thickness	0,8 mm

INTERNAL FACING

Material	metal sheet		
Minimum Thickness	0,6 mm		
Maximum Thickness	0,8 mm		


POLYURETAHNE FOAM INSULATION				
Type PUR / PIR Foam				
Density 40 Kg/m ³				

FASTENING



Self-drilling screw; with Ø19mm metal washer.. Number and position of fastenings must be evaluated by Designer.

JOINT DETAIL

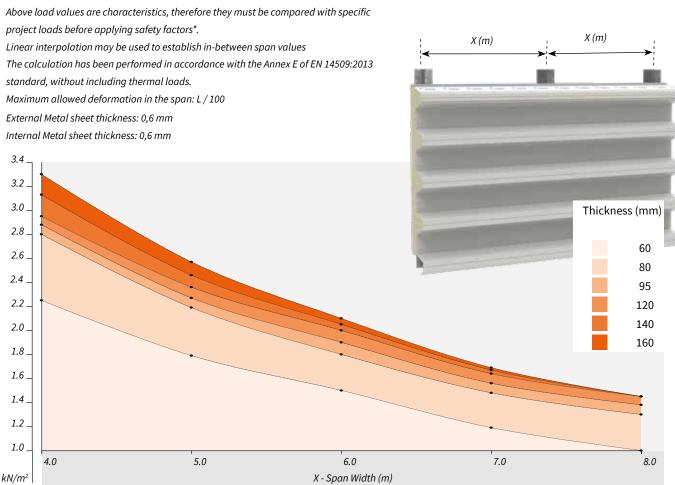


FORTELIA CORRUGATED WALL - TECHCNICAL DATA

Panel Nominal Thickness mm		60	80	95	120	140	160	
U-Value		W/m²K	0,28	0,22	0,19	0,15	0,13	0,12
Weight	0,6 + 0,6 mm	Kg/m²	14,9	15,7	16,3	17,3	18,1	18,9
	0,8 + 0,6 mm	Kg/m²	17,2	18,1	18,6	19,6	20,4	21,2
Fire reaction	n				B-s2	2; d0		

PANEL SECTION Dimensions in mm 250 External metal sheet 75 Thickness Insulation layer 1000 Internal metal sheet

LOAD SPAN PERFORMANCE



^{*}The graphs and values above are to be considered indicative of the mechanical behaviour of the product, please take into account that different support width have been considered (max= 240 mm), so for specific details and further analysis please do not hesitate to contact Isopan.





www.isopan.com

ISOPAN	ISOPAN	ISOPAN	ISOPAN	ISOPAN
SPA	IBERICA	EST	DEUTSCHLAND	RUS
Verona Italy	Tarragona Spain	Popești Leordeni Romania	OT Plötz Germany	Volgogradskaya oblast'
T. +39 045 7359111	T. +40 21 3051 600	T. +40 21 3051 600	T. +49 3460 33220	Russia
				T. +7 8443 21 20 30
Frosinone Italy				
T. +39 07752081				